Cognitive Walkthrough

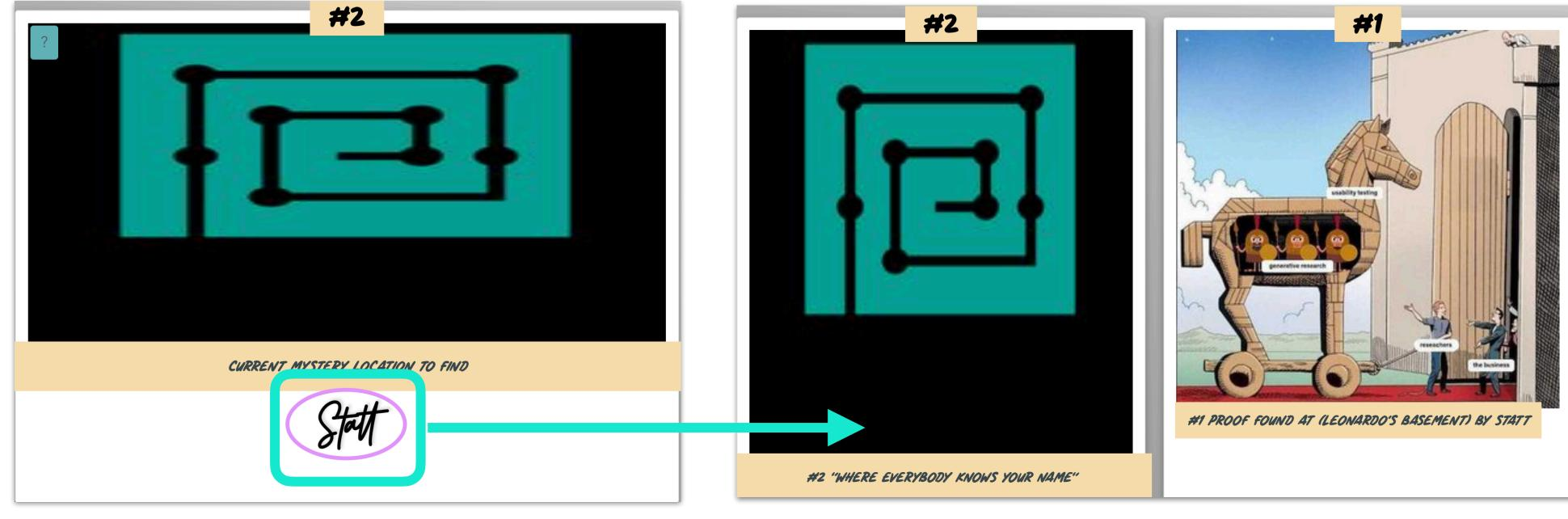
BikeTag.io

Task List

- View the current Mystery Location to Find
- View any queued BikeTag Posts for the current round
- View past BikeTag posts
- View BikeTag Player profiles and past BikeTags
- View leaderboard for the game of BikeTag
- (Play step 1) join the current BikeTag round by adding a Found Location image, along with the associated data (name, found location)
- (Play step 2) complete BikeTag Post by adding a Mystery Location image, along with the associated data (name, hint)
- (Play step 3) submit the BikeTag Post, along with what websites to post to, in order to "win" the current round of BikeTag

Task	Will the User Achieve the Right Outcome?	Is the correct Action Visible?	Is there a clear connection between the control and the resulting action
View the current Mystery Location to Find	Yes	Yes	Yes
View any queued BikeTag Posts for the curent round	No- the location of the queue did not match my mental model. I thought it would be under the current BikeTag, but that wasn't what I was actually looking at	No- There is no visibility of where to find this on the website	No- No intutitive path to find the queue is available on the website
View BikeTag Posts	Yes	Yes	Yes
View BikeTag player profiles and past BikeTags	Yes- after scrolling down to the bottom navigation	No- I thought it would be in the top navigation, but had to scroll to the bottom. Violates mental model of navigational hierarchy	No
View leaderboard for the game of BikeTag	Yes- after scrolling down to the bottom navigation	Yes	Yes- takes me directly to the leaderboard page
Join Current BikeTag Round			
Add Found Location Image	Yes	Yes	Yes
Add Name	Yes	Yes	Yes
Add Found Location Image	Yes	Yes	Yes
Complete BikeTag Post			
Add Mystery Location Image	Yes	Yes	Yes
Add Name	Yes	Yes	Yes
Add Hint	Yes	Yes	Yes
Submit BikeTag Post			
Add Websites to post to			


Task 1: View the Current Mystery Location to Find



 Action 1: Upon landing on the homepage, I clicked on "Statt" under the "Current Mystery Location" to Find banner. The cursor turned to a finger during the hover, which verified my mental model that this was a clickable option

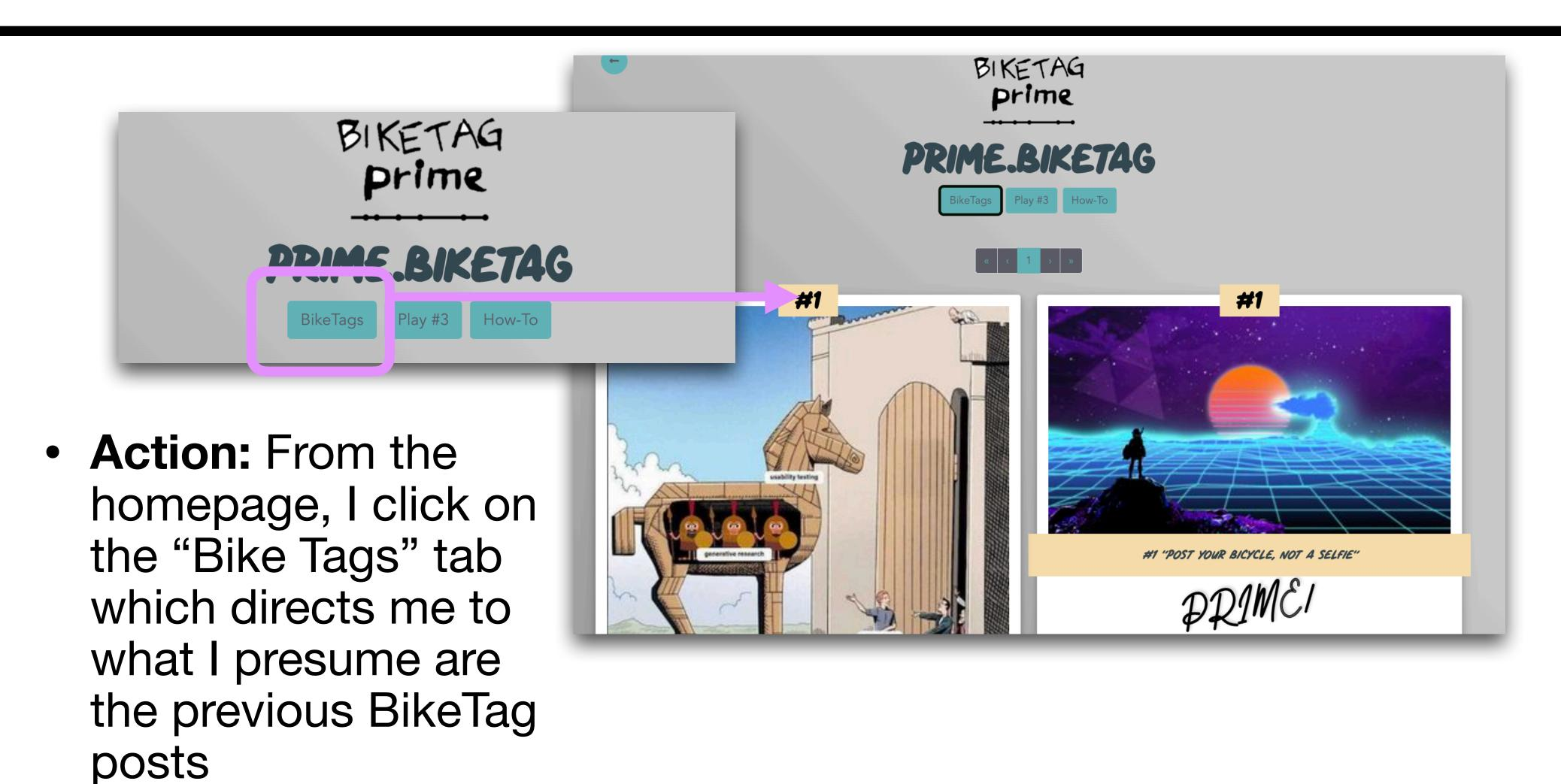
 Action 2: I landed on what is presumably the queue page where I can click on the two images pertinent to the current game.

Task 2: View any queued BikeTag Posts for Current Round



 Action: I thought upon clicking on the "Mystery Location to Find", this screen was the queue for the current round

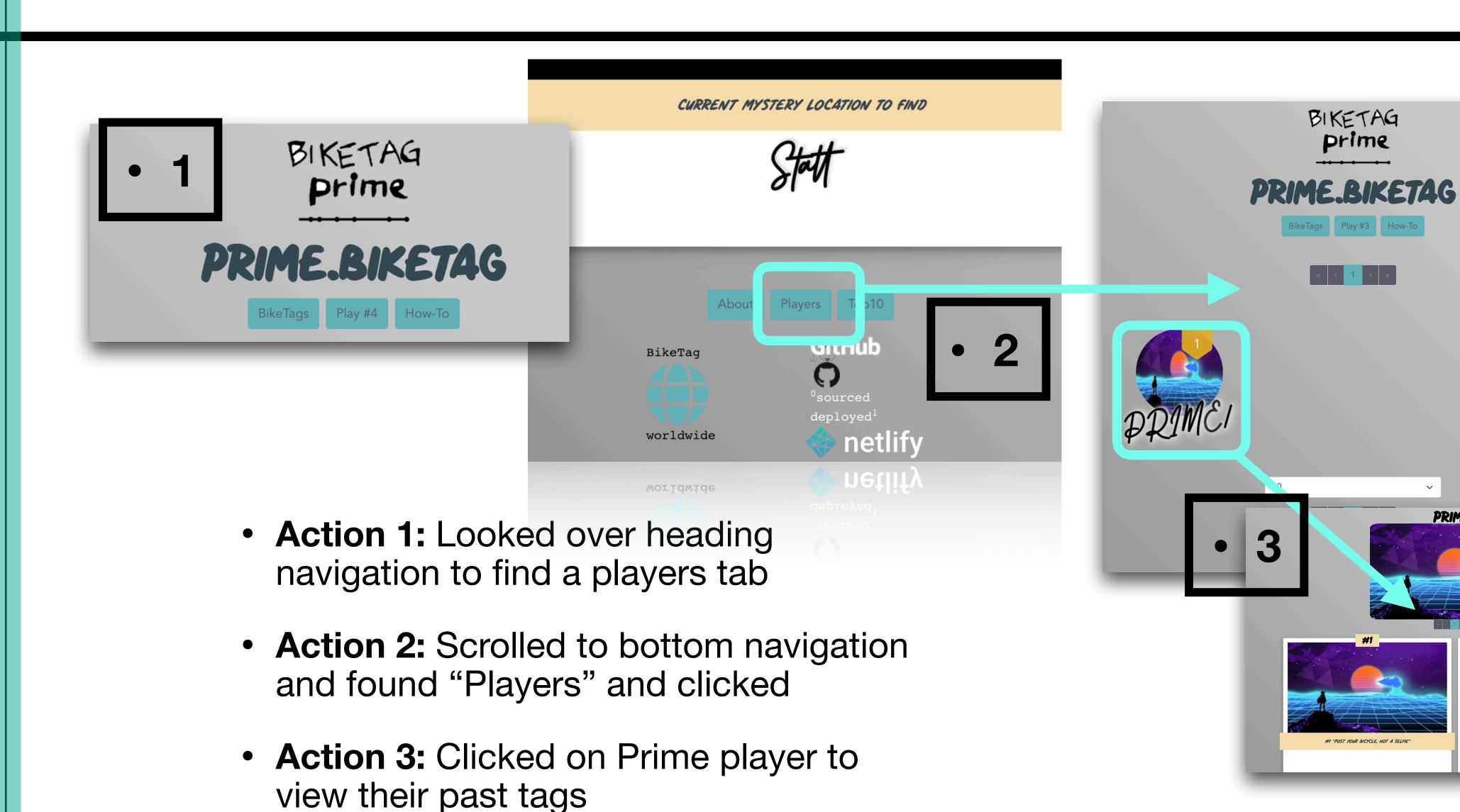
Task 3: View Past BikeTag Posts



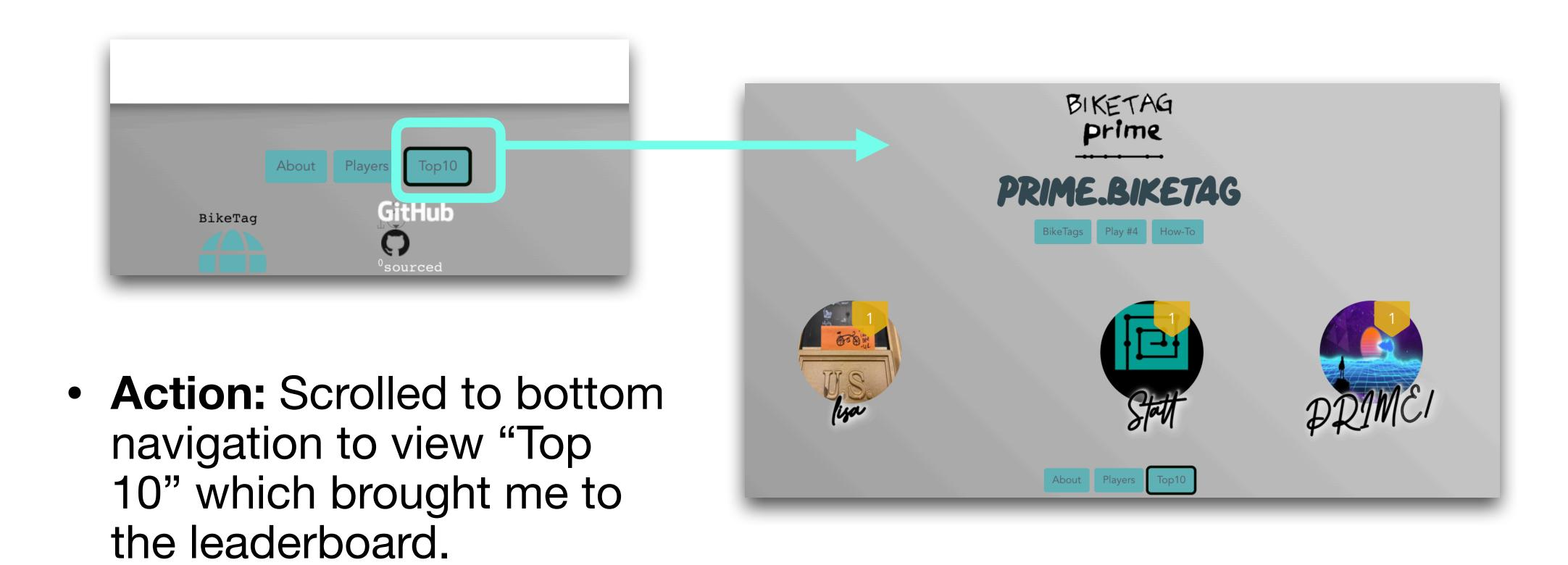
Task 4: View BikeTag Player Profiles and Past BikeTags

BIKETAG

prime



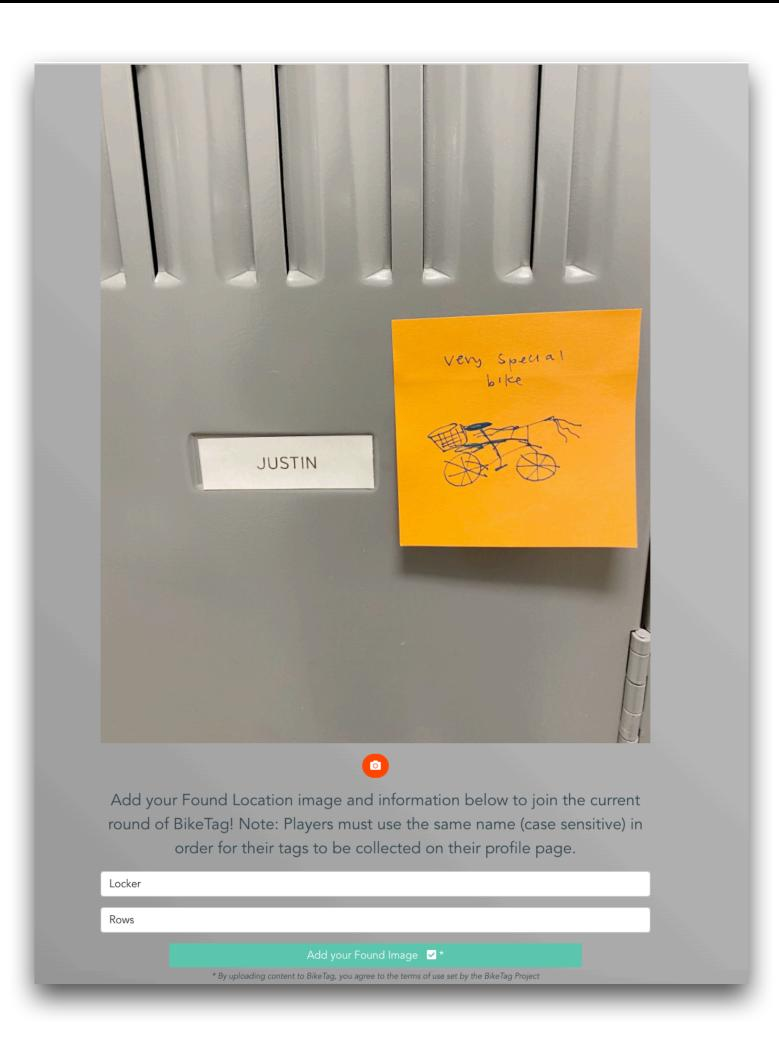
Task 5: View leaderboard for the game of BikeTag



Task 6: Join the current BikeTag round by adding a Found Location image, along with associated data

- Action 1: Click on Play # 3
- Action 2: Added photo & typed in Name & Found Location





Task 7: Complete BikeTag Post by adding a Mystery Location image, along with the associated data (name, hint)

 Action 1: Added a new photo and submitted a name and hint

